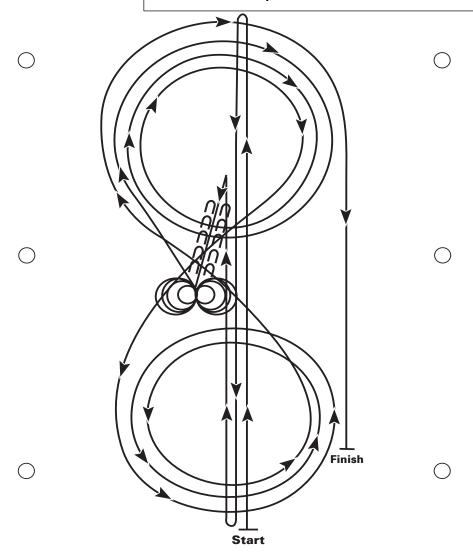
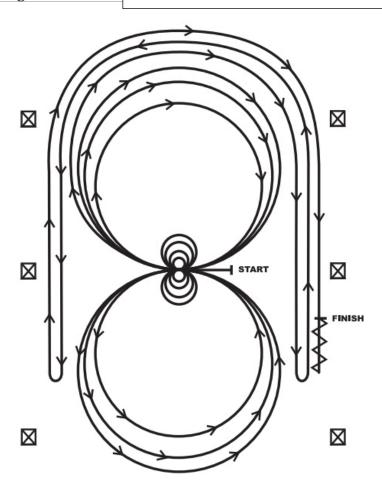
REINING: Open All Breed, APHA SPB All Ages



- 1. Run at speed to the far end of the arena past the end marker and do a left rollback no hesitation.
- 2. Run to the opposite end of the arena past the end marker and do a right rollback no hesitation.
- 3. Run past the center marker and do a sliding stop. Back up to the center of the arena at least ten feet (3m). Hesitate.
- 4. Complete four spins to the right. Hesitate.
- 5. Complete four and one-quarter spins to the left so that horse is facing left wall or fence. Hesitate.
- 6. Beginning on the right lead, complete three circles to the right: the first two circles large and fast; the third circle small and slow. Change leads at the center of the arena.
- 7. Complete three circles to the left: the first two circles large and fast; the third circle small and slow. Change leads at the center of the arena.
- 8. Begin a large circle to the right but do not close this circle. Run straight down the right side of the arena past the center marker and do a sliding stop at least twenty feet (6.09m) from the wall or fence. Hesitate to demonstrate completion of the pattern.

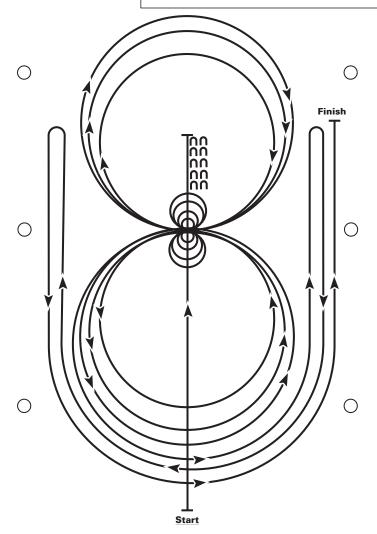
Exhibitor may dismount and drop bridle to the designated judge.



Horses may walk or jog to the center of arena. Horses must walk or stop prior to starting pattern. Beginning at the center of the arena facing the left wall or fence.

- 1. Complete four spins to the left. Hesitate.
- 2. Complete four spins to the right. Hesitate.
- 3. Beginning on the right lead, complete three circles to the right: the first two circles large and fast; the third circle small and slow. Change leads at the center of the arena.
- 4. Complete three circles to the left: the first two circles large and fast; the third circle small and slow. Change leads at the center of the arena.
- 5. Begin a large circle to the right but do not close this circle. Run up the right side of the arena past the center marker and do a left rollback at least twenty feet (six meters) from the wall or fence—no hesitation.
- 6. Continue back around previous circle but do not close this circle. Run up the left side of the arena past the center marker and do a right rollback at least twenty feet (six meters) from the wall or fence—no hesitation.
- 7. Continue back around previous circle but do not close this circle. Run up the right side of the arena past the center marker and do a sliding stop at least twenty feet (six meters) from the wall or fence. Back up at least ten feet (three meters). Hesitate to demonstrate the completion of the pattern.

REINING: APHA All Ages



- 1. Run past the center marker and do a sliding stop. Back up to the center of the arena or at least 10 feet (3 meters). Hesitate.
- 2. Complete four spins to the right. *Hesitate*.
- 3. Complete four and one-quarter spins to the left so that the horse is facing the left wall or fence. Hesitate.
- 4. Beginning on the left lead, compete three circles to the left: the first two circles large and fast; the third circle small and slow. Change leads at the center of the arena.
- 5. Complete three circles to the right: the first two circles large and fast; the third circle small and slow. Change leads at the center of the arena.
- 6. Begin a large circle to the left but do not close this circle. Run up the right side of the arena past the center marker and do a right rollback at least 20 feet (6 meters) from the wall or fence-no hesitation.
- 7. Continue back around previous circle but to not close this circle. Run up the left side of the arena and past the center marker and do a left rollback at least 20 feet (6 meters) from the wall or fence-no hesitation.
- 8. Continue back around previous circle but do not close this circle. Run up the right side of the arena past the center marker and do a sliding stop at least 20 feet (6 meters) from the wall or fence. *Hesitate to demonstrate completion of pattern*.

Rider may drop bridle to the designated judge.